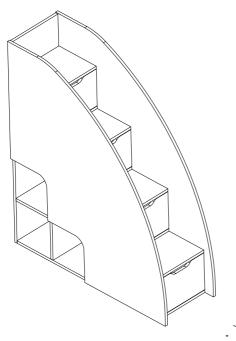
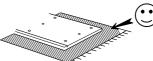


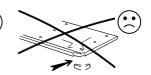
A 216 LEDDER

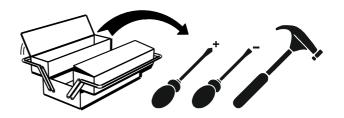






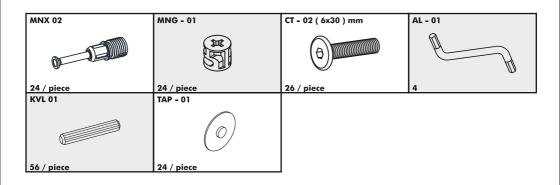




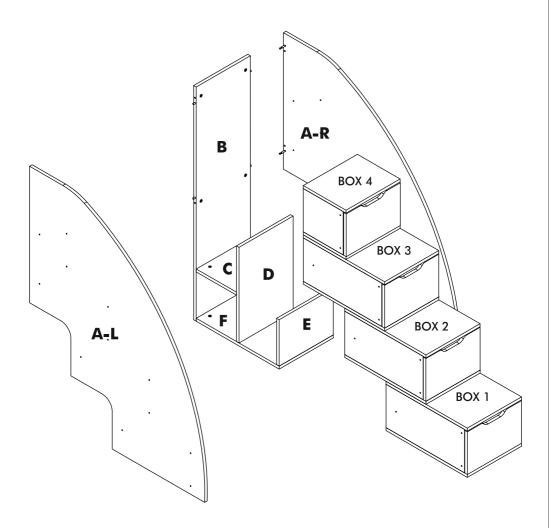




| Track Title | | (inch) | | | (mm) | | | |
|-------------|-------|-----------|--------|-------|-------|-------|--------|------|
| | Piece | Thickness | Length | Width | Piece | Thick | Height | Most |
| A | | 0,71 | 56,30 | 48,43 | 2 | 18 | 1430 | 1230 |
| В | | 0,71 | 56,10 | 14,96 | 1 | 18 | 1425 | 380 |
| С | | 0,71 | 10,75 | 14,96 | 1 | 18 | 273 | 380 |
| D | | 0,71 | 22,91 | 14,96 | 1 | 18 | 582 | 380 |
| E | | 0,71 | 11,10 | 14,96 | 1 | 18 | 282 | 380 |
| F | | 0,71 | 22,87 | 14,96 | 1 | 18 | 581 | 380 |
| BOX 1 | | 11,81 | 14,96 | 22,91 | 1 | 300 | 380 | 582 |
| BOX 2 | | 11,81 | 14,96 | 22,91 | 1 | 300 | 380 | 582 |
| вох з | | 11,81 | 14,96 | 22,91 | 1 | 300 | 380 | 582 |
| BOX 4 | | 11,81 | 14,96 | 11,81 | 1 | 300 | 380 | 300 |

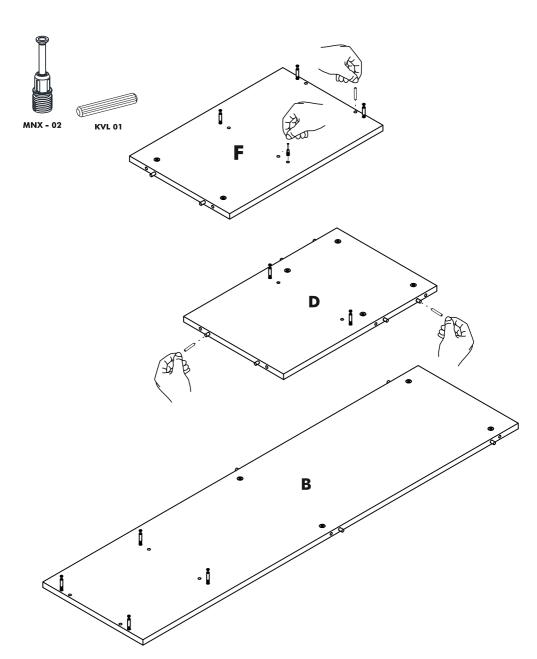






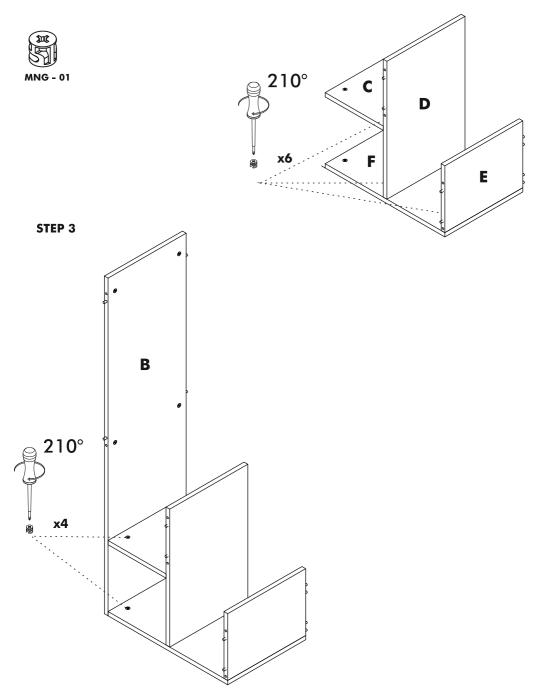


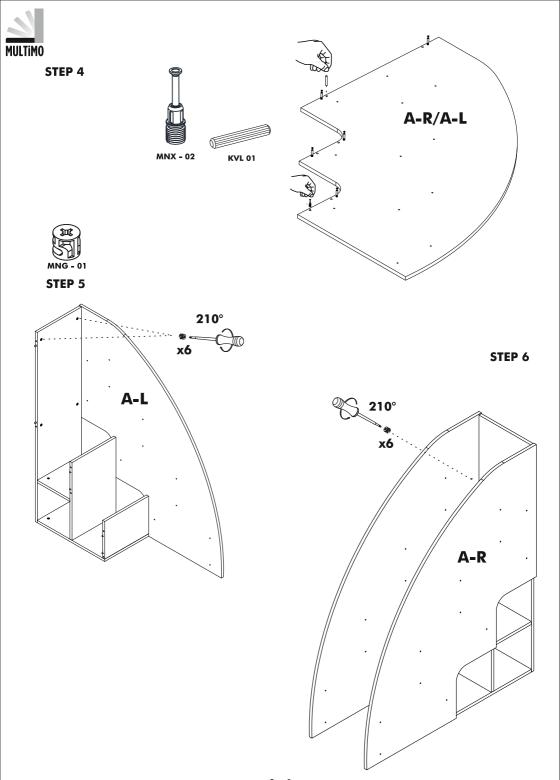
STEP 1



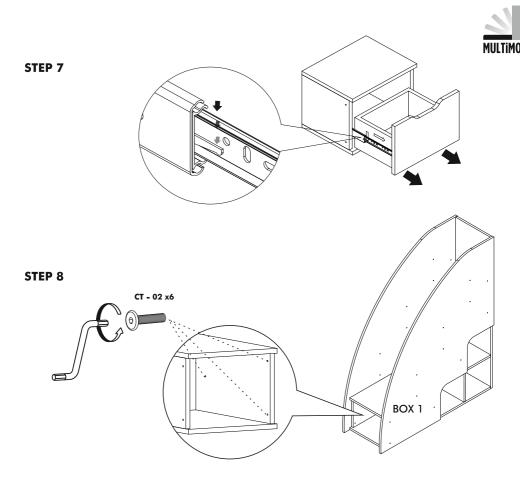


STEP 2

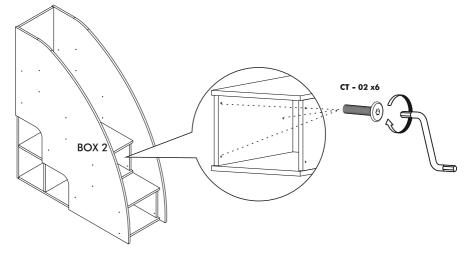




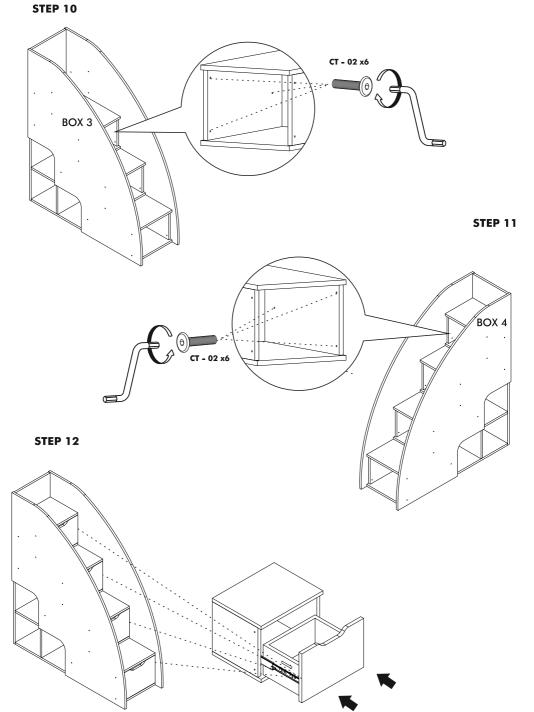
Page 5



STEP 9







ATTENTION / HOW TO / READ ME / OWNER'S GUIDE



- 1. Unless an item is free standing, when mounting on a regular drywall, furniture must be fastened to wood or metal studs. Solid walls made of brick, concrete or similar materials are also acceptable. Do not mount furniture on to paper-mache or sheetrock like material without properly affixing it to stud.
- 2. For safety and longevity of the product you must periodically inspect the mounting and mechanical connections for integrity and tightness. Confirm that hardware remains properly affixed and connections are snug.
- 3. Unless noted otherwise on the product page, Wall Bed mattress thickness may not exceed 8 inch. Make sure to remove pillows and excess blankets before closing. This keeps mechanism free of obstructions and unnecessary stress.
- 4. Do not lean or rest heavy objects on sides or top of furniture. This may cause balance issues and compromise the integrity of your mounting connections.
- 5. Please use beds, desks and shelving as intended. Improper use may cause personal injury and damage to property.
- 6. With seasonal humidity change you must inspect interior and exterior of furniture.
- 7. Single, Twin, Twin XL beds accommodate the weight of one person, up to 250 lb. Exceeding recommended weight restrictions may lead to personal injury and property damage.
- 8. Before any un-mounting or disassembly please contact Multimo for technical support and instructions. Failure to properly detach wall bed may result in personal injury and property damage.
- 9. Some wall beds have legs that fully extend when open be aware of where the leg is and will be.





- 10. For Bunk Beds:
- a. Always use provided ladder when accessing top bunk.
- b. Be slow, careful and aware of surroundings when opening top bunk.
- c. Do not horseplay. Beds are to be slept on only.



To help prevent serious or fatal injuries due to entrapment or falls

- Never allow a child under 6 on upper bunk.
- Use only Twin/Twin XL size mattress on upper bunk.
- Ensure mattress thickness doesn't exceed 6'', and that mattress surface at least 5'' below upper edge of guard rails



RETAIL RESIDENTIAL TERM

Lifetime guarantee on hardware. **5 year** structural guarantee on cabinetry.

COMMERCIAL TERM

Lifetime guarantee on hardware.

2 year structural guarantee on cabinetry.



www.multimobeds.com