

Assembly Instructions

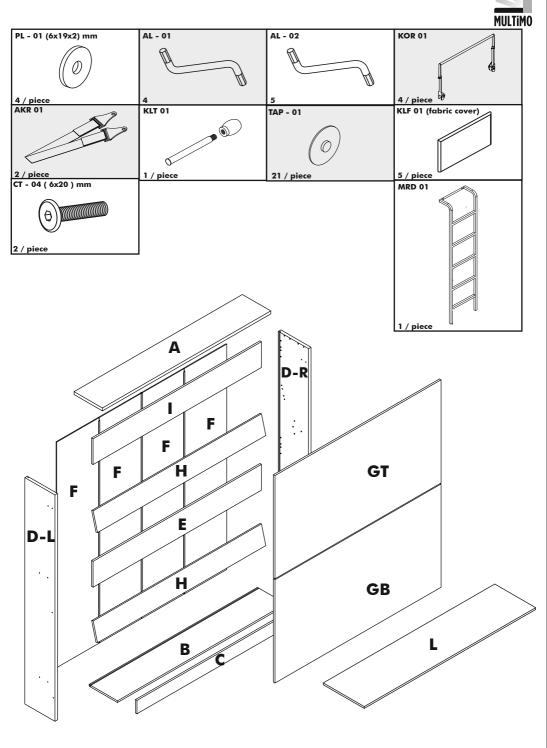


			(inch)			(m	m)	
Track Title	Piece	Thickness	Length	Width	Piece	Thick	Height	Most
A	1	1,18	77,01	12,99	1	30	1956	330
В	1	0,71	77,01	12,99	1	18	1956	330
С	1	0,71	77,01	5,31	1	18	1956	135
D	2	1,18	89,76	13,78	2	3 0	2280	350
E	1	0,71	77,01	10,24	1	18	1956	260
F	4	0,31	89,41	19,37	4	8	2271	492
Н	2	0,71	77,01	7,87	2	18	1956	200
I	1	0,71	77,01	10,24	1	18	1956	260
L	1	0,71	77,01	10,24	1	18	1924	450
GТ	1	0,71	40,94	75,98	1	18	1040	1930
G B	1	0,71	40,94	75,98	1	18	1040	1930

Accessories List

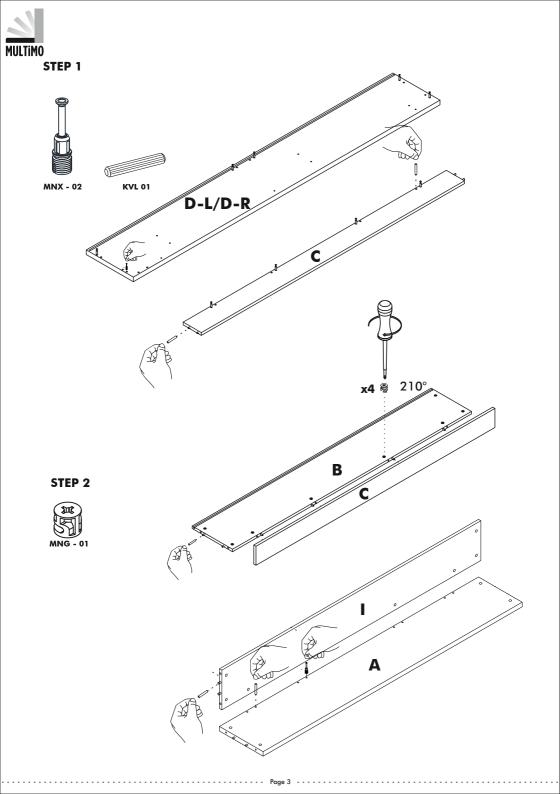
MNX 02	MNG - 01	OT-054	CT - 01 (6x40) mm
0-1-11	ET E		
32 / piece	32 / piece	4 / piece	8 / piece
IM - 01 (6x30) mm	CT - 02 (6x30) mm	SG - 01	BU - 01
		I)	6)
8 / piece	4 / piece	2 / piece	3 / piece
DD - 01 (R10)	VD - 01(6X70) mm	PL - 01 (6x19x2) mm	DSE - 01 (40x90x32) mm
		\bigcirc	
3 / piece	3 / piece	3 / piece	3 / piece
	KP - 01 (224) mm	VKP - 01 (22) mm	VD - 02 (3,5x25) mm
2 / piece	2 / piece	4 / piece	16 / piece
2 / piece CT - 06 (6x15) mm	2 / piece SN - 01 (M6)	4 / piece KVL 01	16 / piece VTB - 01 (4,8x16) mm
CT - 06 (6x15) mm	5N - 01 (M6)	KVL 01 36 / piece	VTB - 01 (4,8x16) mm
CT - 06 (6x15) mm	5N - 01 (M6)	KVL 01 36 / piece	VTB - 01 (4,8x16) mm

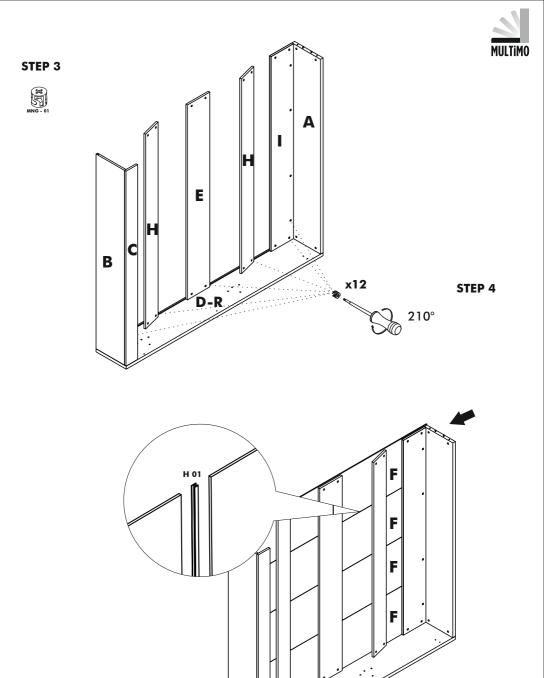
Page 1



Page 2

.

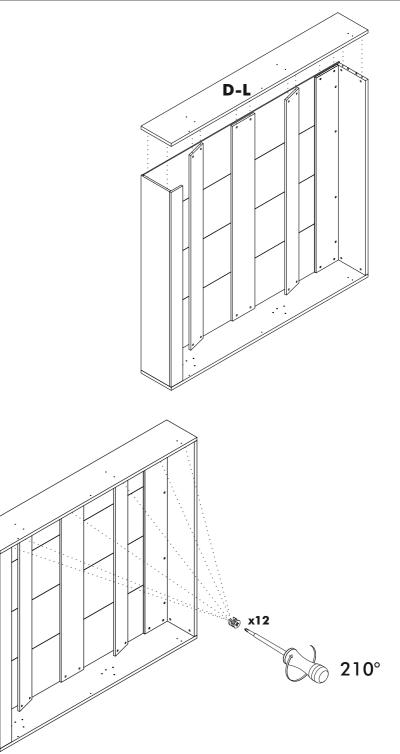






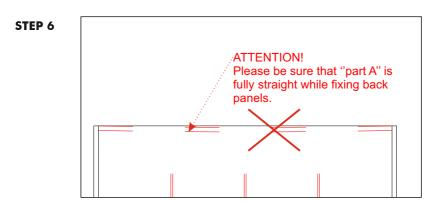


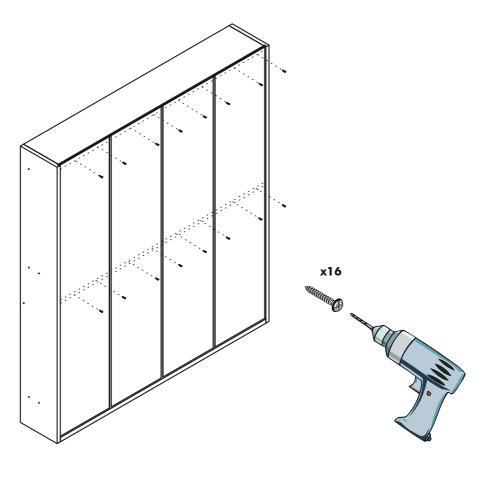




Page 5

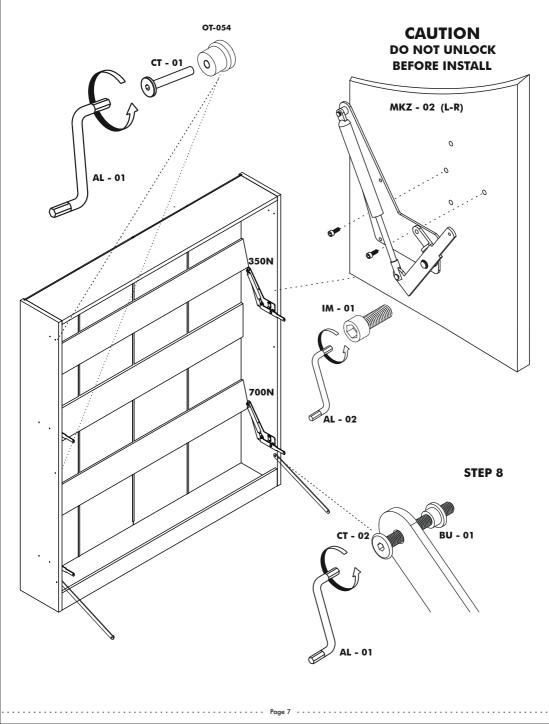


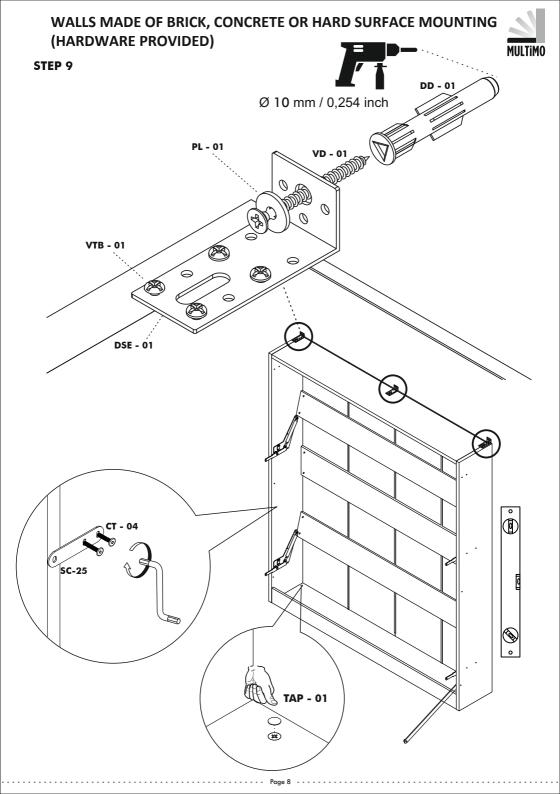


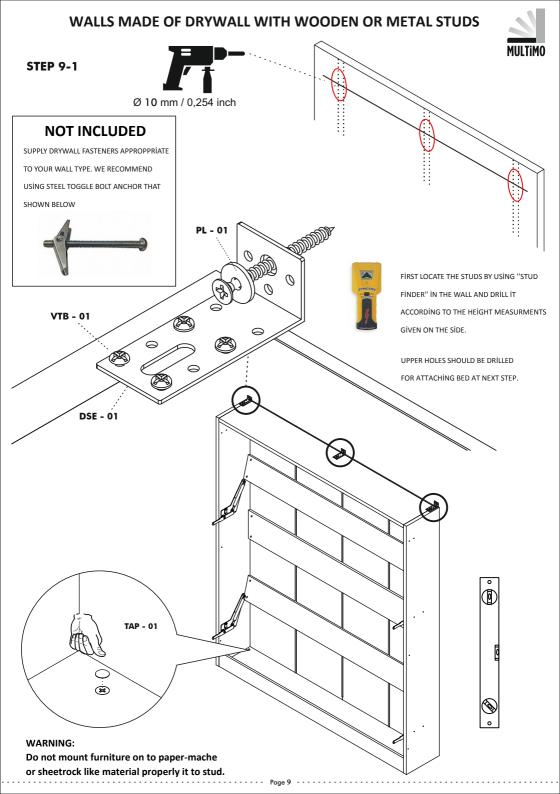


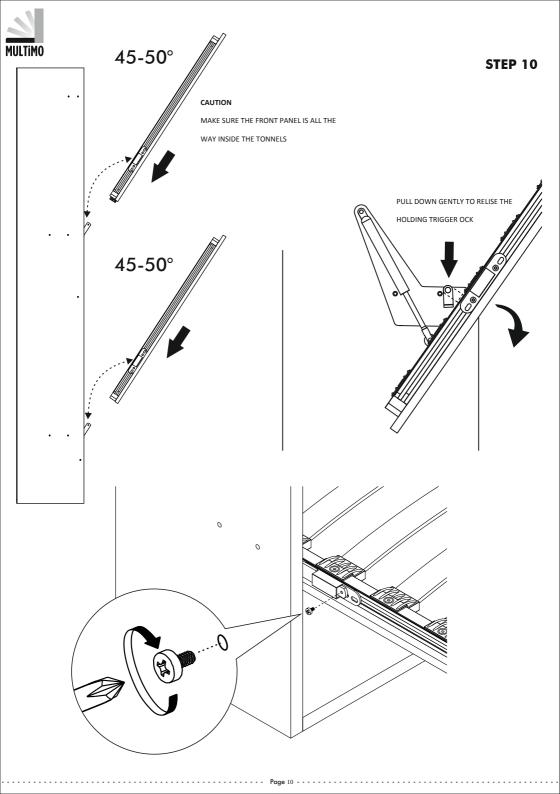


- 2 sets of hydraulic hinges are included: 350N hinges must be used on the upper bed;
- 700N hinges must be used on the lower bed to support the weight of desk.



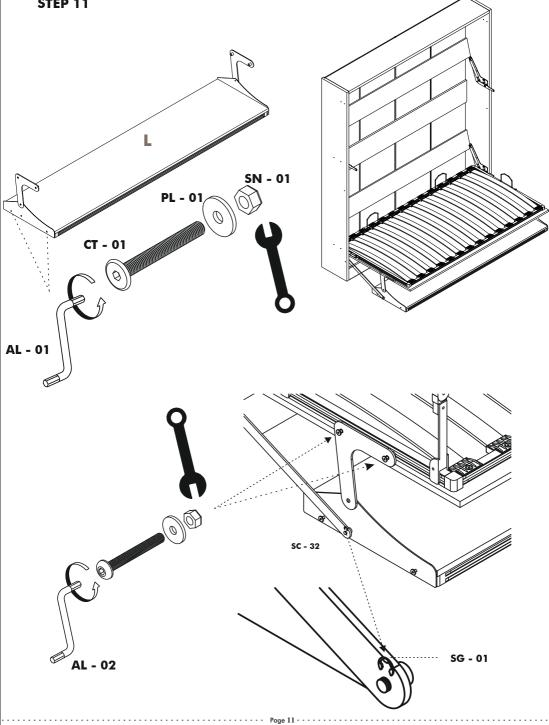


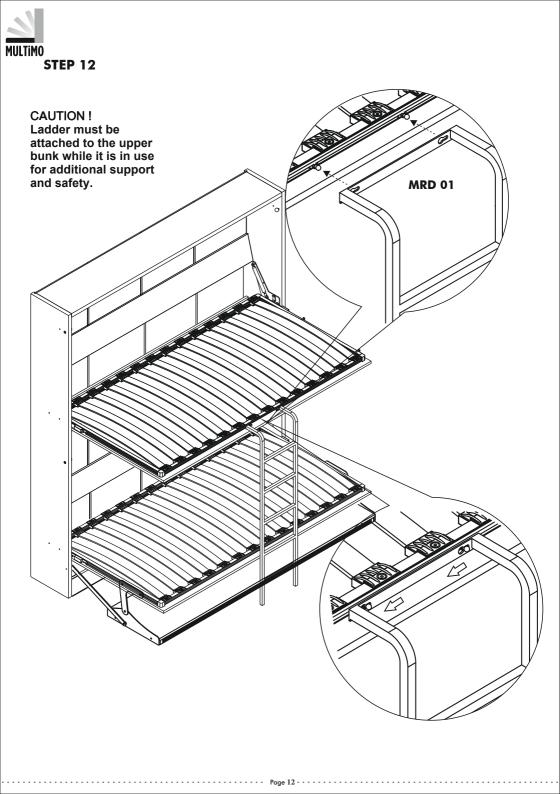




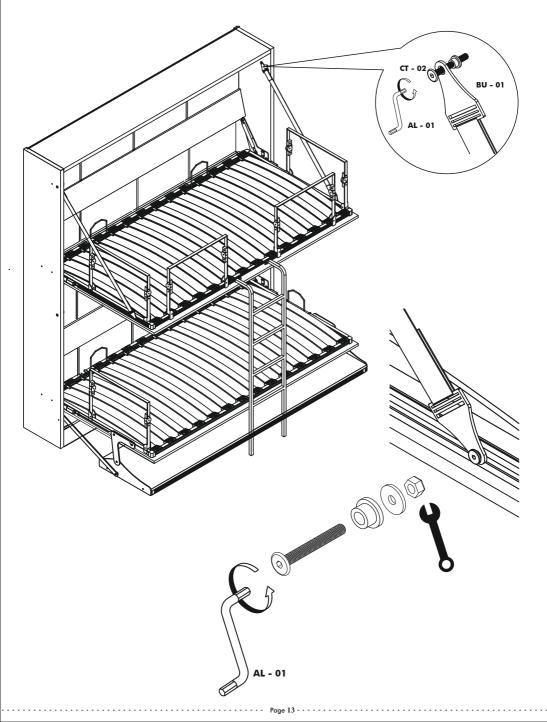
STEP 11

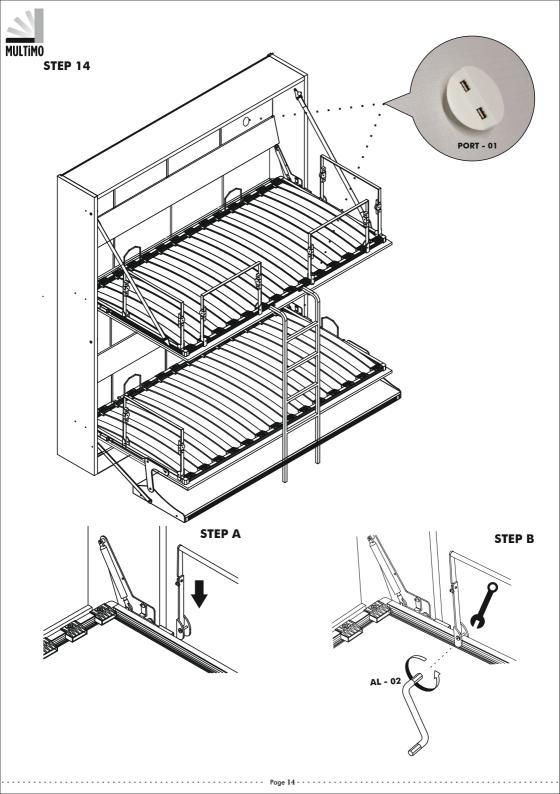




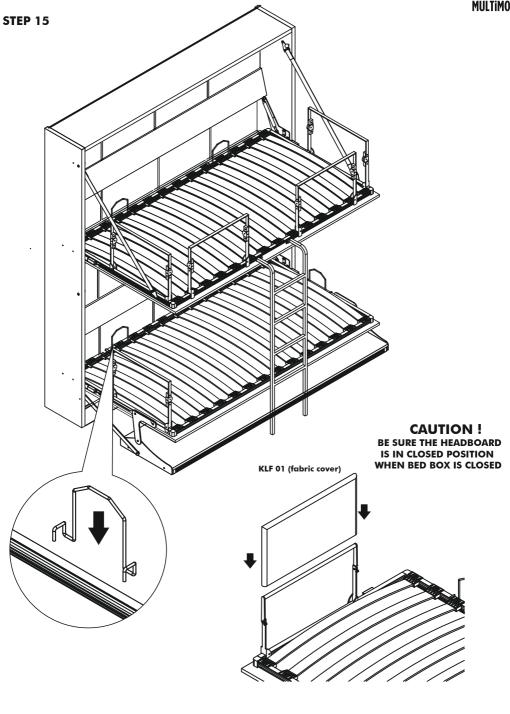




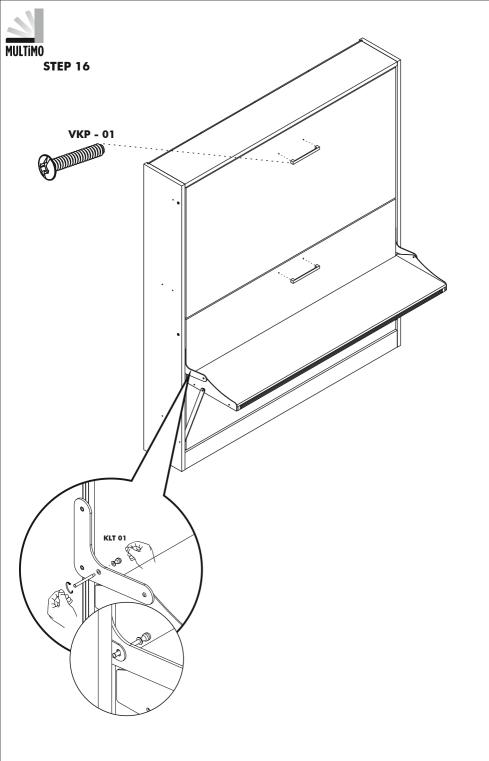








----- Page 15 -----



ATTENTION / HOW TO / READ ME / OWNER'S GUIDE



1. Unless an item is free standing, when mounting on a regular drywall, furniture must be fastened to wood or metal studs. Solid walls made of brick, concrete or similar materials are also acceptable. Do not mount furniture on to paper-mache or sheetrock like material without properly affixing it to stud.

2. For safety and longevity of the product you must periodically inspect the mounting and mechanical connections for integrity and tightness. Confirm that hardware remains properly affixed and connections are snug.

3. Unless noted otherwise on the product page, Wall Bed mattress thickness may not exceed 8 inch. Make sure to remove pillows and excess blankets before closing. This keeps mechanism free of obstructions and unnecessary stress.

4. Do not lean or rest heavy objects on sides or top of furniture. This may cause balance issues and compromise the integrity of your mounting connections.

5. Please use beds, desks and shelving as intended. Improper use may cause personal injury and damage to property.

6. With seasonal humidity change you must inspect interior and exterior of furniture.

7. Single, Twin, Twin XL beds accommodate the weight of one person, up to 250 lb. Exceeding recommended weight restrictions may lead to personal injury and property damage.

8. Before any un-mounting or disassembly please contact Multimo for technical support and instructions. Failure to properly detach wall bed may result in personal injury and property damage.

9. Some wall beds have legs that fully extend when open - be aware of where the leg is and will be.





10. For Bunk Beds:

- a. Always use provided ladder when accessing top bunk.
- b. Be slow, careful and aware of surroundings when opening top bunk.
- c. Do not horseplay. Beds are to be slept on only.







www.multimobeds.com